

BRAND GUIDELINES 2020

CONTENTS

Company Logo		rypograpny	
Company Logo. Color Versions	3	Accent Brand Colors	
Product Logo		Background Brand Colors	
Product Logo. Color Versions	5	Colors of Functions	
Positive Examples of Logo Usage	6	Bands and Straps Colors	16
Logos. Things to Avoid	7	Device Renders	
Logos. Placement	8	Band Displays	18
Logos. Placement Combination	9	App Screens	19
		Photos	
Icons of Functions		Brand Backgrounds	
App Interface Icons		Infographics	
Icons of Sensors		Presentations	
FLOW Technology Logo		Banners	
		Printing Materials	
		Branded Videos	26

COMPANY LOGO





Landscape version





Portrait version

The HEALBE icon

You can use three HEALBE logo variations

1. Landscape version

Preferred logo. It is placed on the layout according to the composition

2. Portrait version

Use it when placing the logo in the upper or lower center, according to the composition.

3. The icon

You can use the icon as a separate design element (only if the main logo is already a part of the layout)

COMPANY LOGO. COLOR VERSIONS



Color version for white or light backgrounds



Color version for printing with Pantone



Inverted version for black, volet or other dark backgrounds



Monochrome version is to be used in lo-fi print quality media



Inverted monochrome version is to be used in lo-fi print quality media on black background

PRODUCT LOGO





1. Primary version of logo: the Healbe icon and GoBe3 sign



2. Simplified version of logo without Healbe icon

You can use 2 versions of GoBe3 logo:

1. Primary version of logo: the Healbe icon and GoBe3 sign

Use this variation wherever possible: for any corporate items, ads, packaging, etc.

2. Simplified version of logo without Healbe icon Use it on HEALBE products or as an addition to the HEALBE logo already present.

PRODUCT LOGO. COLOR VERSIONS





Color version for white or light backgrounds



Simplified color version on a light background



Inverted version on a dark background



Monochrome version for printing in black and white on a light background



Monochrome version for low-quality printing or one-color silk screen printing on a light background



Inverted monochrome variation for low-quality printing or one-color silk screen printing on a dark background

POSITIVE EXAMPLES OF LOGO USAGE



On a light background



On the corporate purple background



On a dark background



On the corporate gradient background



You can use color or inverted logo on the photos; please note that it should be readable



You can use a color logo on a halftone background with the saturation under 30%; otherwise, we r ecommend using the inverted logo

LOGOS. THINGS TO AVOID



Do not crop or separate logo elements



Do not place logo on an off-brand color background



Do not change the logo colors



Do not add any effects



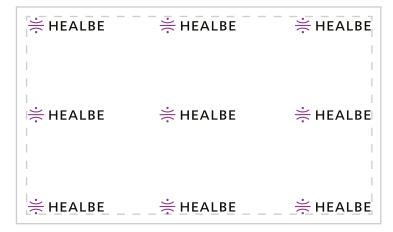
Do not place elements in the logo clear space



Do not use the logo on a contrasting multicolor background

LOGOS. PLACEMENT





The logo should have a clear placement on the layout, according the composition center.

It should always be seen and well-defined.




CLEAR SPACE

The minimum clear space required for the brand logo to ensure legibility and visual integrity

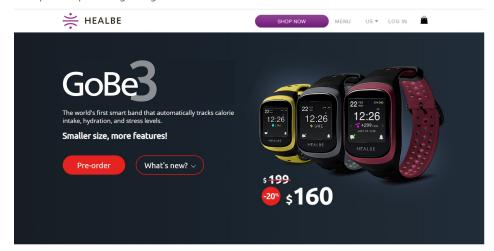
The minimum clear space of the logo is the width of the letter O. The clear space should always remain free of any elements.

LOGOS. PLACEMENT COMBINATION

Example of logo combination usage



Example of separate logo usage



Use the separate HEALBE logo to bring the focus to the production company on POS materials and other advertising spaces.

Use the HEALBE logo in combination with GoBe3 logo to bring the focus to the GoBe3 product.

You can also use GoBe3 and HEALBE logos separately on the same space, unless it goes against the composition and logic.

ICONS OF FUNCTIONS



UNIQUE FUNCTIONS

Gradient version



Calorie intake



Water balance



Stress Level

Flat version





Inverted version







Icons of functions set makes for the main functions of the body measured by GoBe. Every icon comprises a circle featuring a simple recognizable symbol and has a designated color.

The set can come in gradient and embossed, flat and color-filled, or corporate purple variations. You can also use inverted icons on the brand purple background if so required by the composition.

Use the gradient symbols for web and mobile products and ads.

We recommend using flat symbols varying between color, purple, or inverted on printing materials.

ALL FUNCTIONS

Gradient version



Energy

balance

Calories burned



Calorie intake



Water balance





Sleep



Pulse







Steps

quality

Distanse

Weight

Flat version













Stress

Level















Monochrome version

























Inverted version for dark background

























ADDITIONAL ICONS



APP_







Profile Dashboard

Settings



Sedentary Activity



Routine Activity



Walking



Running



Night



Awake



Sleep







Height and Length



Distance



Weight



Volume

ICONS OF SENSORS

■ Download











Gyroscope and Magnetometer

Optical Monitor

Galvanic Sensor

9-axis Accelerometer

Bioimpedance Sensor

FLOW TECHNOLOGY LOGO

■ Download







TYPOGRAPHY



FONTS FOR HEADINGS

MONTSERRAT | MONTSERRAT UBUNTU | UBUNTU

STANDARD TEXT FONT

Open Sans | Open Sans

FONT FOR WEB PAGES AND PRESENTATIONS

Verdana | Verdana

Use uppercase **Montserrat** for headings and opt for **Open Sans** when working with body texts in English. Use Ubuntu for headings and subheadings and Open Sans for body texts where Russian is involved.

If you are not able to use corporate fonts (for example, on web pages and presentation slides), opt for using **Verdana**, a sans-serif system font.

ACCENT BRAND COLORS

CMYK 52_94_8_0

Pantone 2602 C

RGB 142_53_137

HEX #8e3589

CMYK 74_100_22_9

Pantone 2623 C

RGB 97_40_113 HEX #612871 Purple variations are used for headings, buttons, spacers, function icons, and linear infographics.

As a background, they can only be used for an emotional emphasis on success, joy, or desire.

(!) NEVER use it as a background for food.

BACKGROUND BRAND COLORS

CMYK 71_65_64_72

Pantone 426C

RGB 35_35_35 HEX #232323 CMYK 76_62_51_38

Pantone 546U

RGB 60_70_80 HEX #3b3f48 These colors can be used either as a gradient background or as separate elements, according to the color palette composition.

Secondary background for the app and website

RGB 239_239_239

HEX #efefef

COLORS OF FUNCTIONS



CALORIE INTAKE

CMYK 7_96_10_0 Pantone 219 C 223_36_132 RGB HEX #df2484



WATER BALANCE

CMYK 69_7_0_0 Pantone 306 C 7_182_235 RGB HEX #07b6eb



PULSE

CMYK 10_98_100_1 Pantone 485 C RGB 215_37_31 HEX

#d7251f



SLEEP QUALITY

CMYK 100_89_19_5 Pantone 7687 C RGB 32_60_129 HEX #203c81



STRESS LEVEL

CMYK 2_25_100_0 Pantone 7406 C RGB 251_193_0 HEX #fbc100

Every supporting color corresponds to one of the functions in the HEALBE GoBe app.

BANDS AND STRAPS COLORS







BASIC CONFIGURATION BANDS

Black | Grey Pantone 7540C

Black | Burgandy Pantone 209C

Yellow | Black Pantone 101U







REPLACEMENT STRAPS

White

Pantone 1C

Green

Pantone 7724C

Red

Pantone 032C

DEVICE RENDERS









Renders are only used in the layouts featuring a screen that is "on".

If there is only one band on the layout, please use the Black / Gray-colored render.





BAND DISPLAYS





The main band displays are used either in band render mockups or as a separate element to illustrate navigation in the band interface.



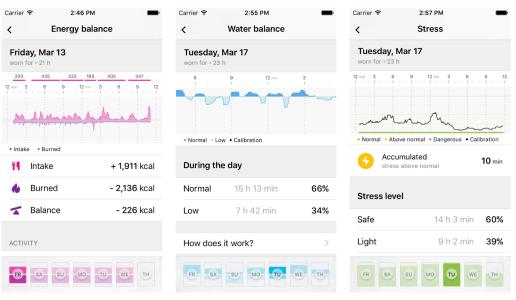
APP SCREENS

Download



HEALBE app screenshots are used as a primary part for advertisement communication.

They are used to display readings, GoBe band and HEALBE app interaction and build graphs.



PHOTOS

PHOTO OF THE BAND AND PACKAGING

Photos of the band, the charger, the packaging and the band worn on a wrist

■ Download







PRODUCT PHOTOS

Photos featuring band functions-typical things or actions

♣ Download







LIFE STYLE

Photos featuring people enjoying their everyday lives while wearing the band on their wrist


■ Download





BRAND BACKGROUNDS

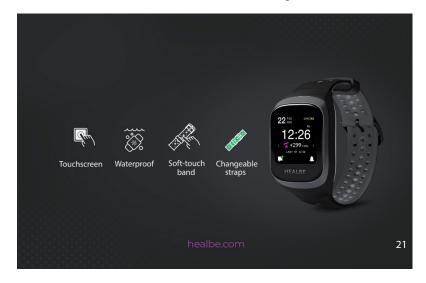
■ Download



Brand backgrounds in dark and light variations.

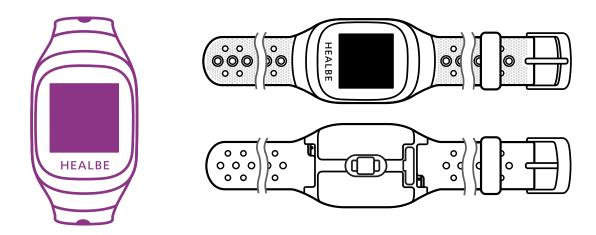
They are used in any layouts and videos according to the layout color palette and composition.

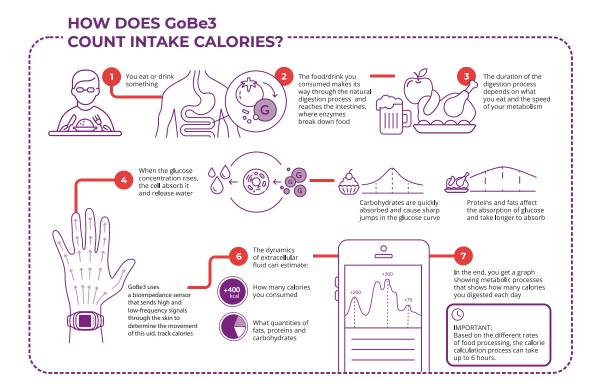
EXAMPLE of background use in a video



INFOGRAPHICS

■ Download



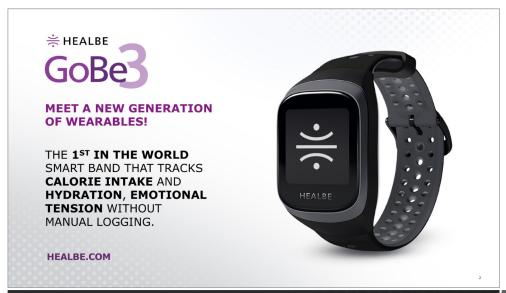


Infographics is an outline of the GoBe3 band or its accessories, or technology breakdown.

It is used for graphical representation of the band and its accessories or its main components, or for a concise breakdown of the technology.

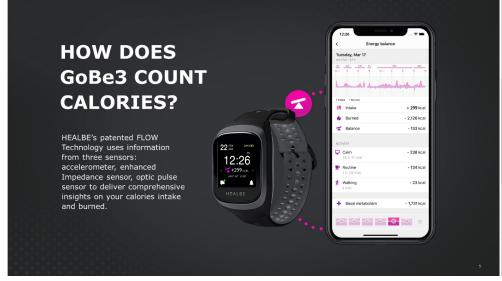
PRESENTATIONS

◆ Download a template



Presentations are an integral part when it comes to presenting the HEALBE brand at exhibitions, conferences, and other platforms. Presentations are branded via the company's backgrounds, images, corporate colors, and other elements.

Information is delivered in portions, 3–4 sentences at a time; if necessary, it could be illustrated with schemes, icons, products renders, and photos.





BANNERS







Big banners should be used with a life style emotion photo. Use banners of different sizes with either photos of products matching the text, or with renders only.

Information readability on any screen should be factored in first when creating a page makeup.

PRINTING MATERIALS



Printing materials are comprised of all graphic representation of the HEALBE brand printed on paper or film, depending on the purpose: from magazine layouts and leaflets to rollup stands.

Please use life style photos with the focus on calorie consumption. Use the render of the device with the screen that is on and a mobile app where the format does not support it.



BRANDED VIDEOS





Every video released by the company should be branded with the HEALBE logo in the upper right-hand corner.

It is not applicable to promo videos. The upper right-hand corner in these promos may be used for displaying icons or names of functions, or any additional information.

Names and positions are placed in the lower left-hand corner in videos.

All videos should only feature brand fonts.



Download all materials

healbe.com